

Bike Share Comes to Chicago





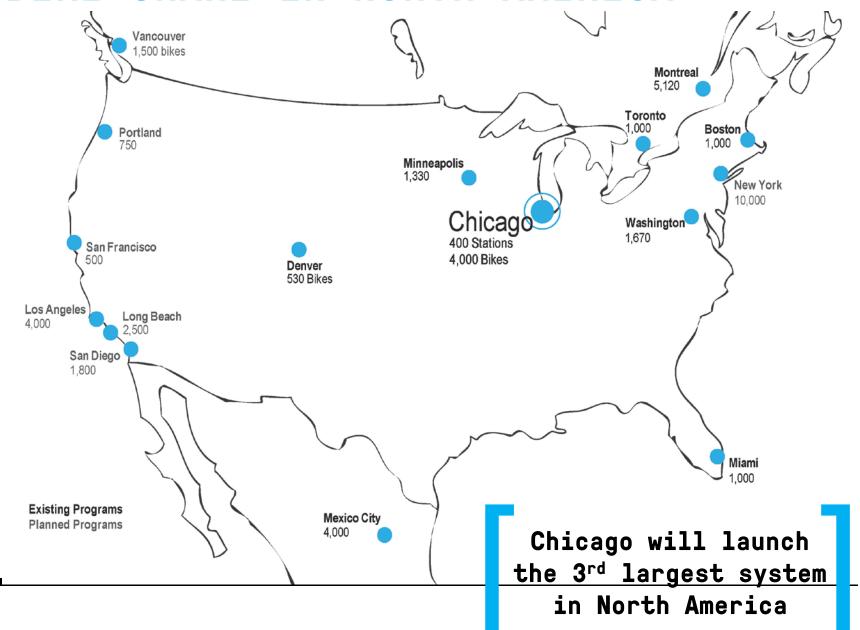
MAYOR EMANUEL'S VISION

"Create a world class bike network and increase cycling"

REALIZING THE VISION

- » Establish 100 miles of protected bike lanes by 2015
- » Create bikeways for all ages and abilities
- » Launch a "robust" public bike share program

BIKE SHARE IN NORTH AMERICA



BIKE SHARE IS...

- » A new transit system
 for Chicago
- » Ideal for short trips and commutes
- » Allows you to pick up a bike at any station and return it to any other
- » Available 24/7
 year-round



IN CHICAGO

- » Will create up to 150
 jobs
- » City-owned system
 (bikes & stations)
- » Operated by Alta Bicycle Share
- » Sustainable
- » Convenient
- » Affordable



BIKE SHARING SERVICE AREA

HAPPISON

STH

PERSHING



VAN BUREN

CULLERTON

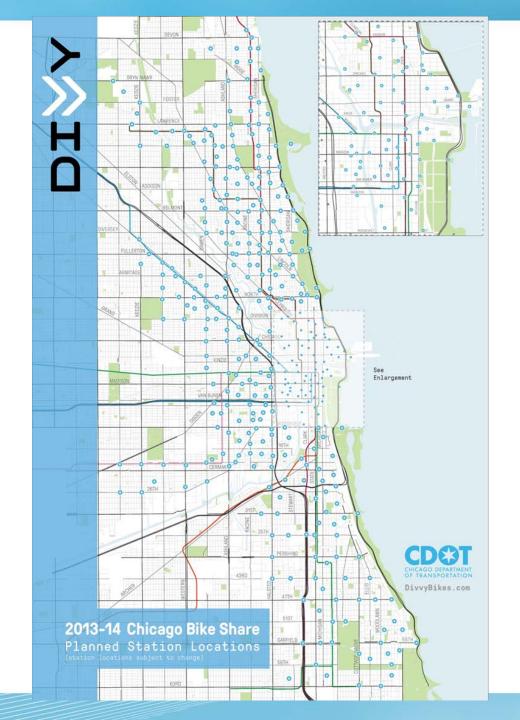
Downtown Station Density (20 Stations per Square Mile)

High Station Density (15 Stations per Square Mile)

Medium Station Density (10 Stations per Square Mile)

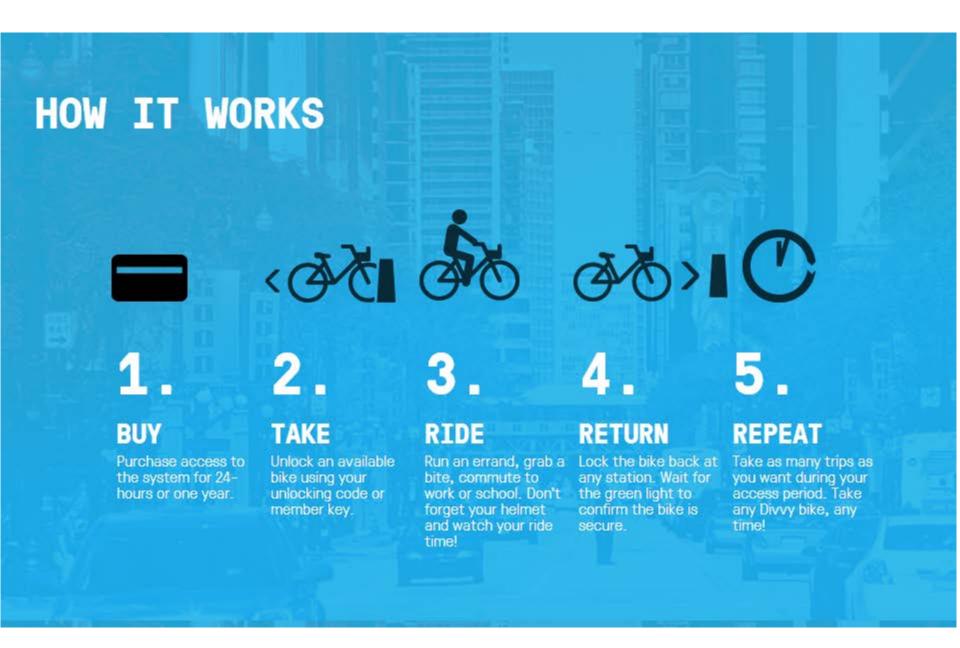
Low Station Density (5 Stations per Square Mile) 4,000 bikes @
400 stations across
14 wards bordered by:

- Devon on the NORTH
- California on the WEST
- 63rd Street on the SOUTH



CHICAGO DEPARTMENT

OF TRANSPORTATION



KEYS TO YOUR NEW RIDE

Divvy Member Keys





\$7

24-HOUR BIKE PASS

INCLUDES unlimited station-to-station trips up to 30 minutes in duration for 24 hours. Trips longer than 30 minutes incur overtime fees:

30:01-60:00 MINUTES: \$2.00 60:01-90:00 MINUTES: \$6.00 Each additional 30 minutes: \$8 Trips longer than 360 minutes: \$102



Unlock a bike from any DIVVY station.

RIDERS MUST BE AT LEAST

16 YEARS OLD. Minors must

be accompanied by parent

or legal guardian.



Unlimited trips up to 30 minutes in duration.





Return bike to an open dock at any station.

16+



A MAXIMUM OF 4 PASSES

may be rented per card.





DOWNLOAD THE FREE DIVVY APP on your phone

for system information.



IS THIS STATION FULL OF BIKES? Request a 15 minute time credit to your trip using the touch screen below.





DIVVY TO DATE

	Since 6/28/13
Trips Taken (Cumulative)	357,034
24-Hr Trips (Cumulative)	225,979
Member Trips (Cumulative)	131,161
Trips Taken (Day)	5,427
24-Hr Trips (Day)	1,659
Member Trips (Day)	3,768
24-Hour Passes Sold (Day)	720
24-Hour Passes Sold (Cumulative)	81,668
Annual Memberships (Day)	104
Annual Memberships (Cumulative)	8,083
Average trip duration (in mins)	15.3
Miles travelled (Day)	10,371
Miles travelled (Cumulative)	999,844
Stations Live	232
Bikes Deployed	1886
Docks	3972
Social Media Followers	
Facebook	5427
Twitter	4562
Instagram	883

BIKE SHARE FACTS FROM DC

- More than half (56%) of recent bike share trips were for non-work purposes. About 22% of respondents used bike share most recently for a social/entertainment trip and 13% made an errand/personal appointment trip.
- On average, Capital Bikeshare members save \$819 per year on personal travel costs. This translates into more disposable income for neighborhood shopping and to more opportunities to use local businesses.
- Capital Bikeshare access makes establishments more attractive to bike share members. More than eight in ten respondents said they were either much more likely (31%) or somewhat more likely (52%) to patronize an establishment that was accessible by Capital Bikeshare.





DivvyBikes.com

Facebook.com/DivvyBikes
Twitter.com/DivvyBikes
DivvyBikes.Tumblr.Com

sean.wiedel@cityofchicago.org

